



| Client | Quantity |
|---------|----------|
| Project | Position |

Vision Industry W150K NUVO

Model: W150KHR-2D **Cod:** W82320212001

Technical data

| May same site o | 2 trailia (a CN12/1 EN1/0)/00 |
|---------------------|-------------------------------|
| Max capacity: | 3 trolleys GN2/1, EN60x80 |
| Temperature range: | -40°+85°C |
| Ventilation range: | 25% - 100% |
| Humidity range: | 45% - 95% with humidifier |
| Humidifier: | Incluso |
| Refrigerant unit: | Remote |
| Yield +90 / +3: | 480 Kg |
| Yield +90 / -18: | 360 Kg |
| Cooling gas: | R404/R452 |
| Defrost: | Forced air |
| Valve: | Electronic expansion valve |
| Dimensions: | 1600×3640×2510 mm |
| Packing dimensions: | N°3×2755×1730×1690 mm |
| Gross weight: | 1.250 Kg |
| Voltage: | 400-415 V - 50-60 Hz |
| Total rate: | 10810 W |
| Absorbed Current: | 39,79 A |

Remote unit technical data

| Voltage: | 400-415 V 3N - 50 Hz |
|-------------------|-----------------------|
| Cooling gas: | R404-R452a |
| HP unit: | 23 |
| Gross weight: | 521 Kg |
| Dimensions: | 2180×1170×1208 mm |
| Cooling capacity: | Evan -10°C Cond +45°C |

Features

| Functions: | Blast chilling, shock freezing, thawing, proving and retarder prover, holding, steam pasteurisation, low temperature steam cooking, steam sanitizing, manual steam cycle |
|------------------------------|---|
| Control: | 7" touch screen display with USB port |
| Doors: | Dictator closure to absorb sudden changes in pressure when opening and closing doors |
| Door gasket: | Magnetic, triple chamber and easily replaceable |
| Core probe: | Needle probe with 1 reading point, quick-release and easily replaceable |
| Insulation: | 100 mm thickness - CFC/HCFC free |
| Exterior/interior finishing: | Internal and external in "linen canvas" steel |
| Inner corners: | Rounded base 20 mm |
| Handle: | In AISI 304 stainless steel |
| Cosmo: | Wi-Fi remote control system |
| | |

In order to constantly offer the best possible products we reserve the right to make changes on technical specifications without incurring any obligation for equipment previously or subsequently sold.



Accessories and variants

Pavimento h 20 mm, rampa di accesso inclusa Reverse door opening from standard Door opening turning and control panel inversion Door stop 100° Sonda al cuore 3 punti di lettura Sonda al cuore riscaldata 1 punto di lettura Winter kit -20°C Winter kit -40°C Other special voltage Offene Verflüssigungssätze 4GE-23Y W101K-W150K Verflüssigungssätze mit Wetterschutzgehäuse 4GE-23Y für W101K-W150K Unità condensante 4GE-23Y abb. W101K-W150K carenata cond. remoto PVC ventilation profiles W150K Ramp 100 mm high. Length 913 mm W40 Ramp 140 mm high. Length 1390 mm W40 Trolley GN1/1 20 trays 598x530x1630 mm

Trolley EN60x80 20 trays 660x820x1750 mm

Purity C Quell ST 50 filter cartridge

Sanitizing detergent

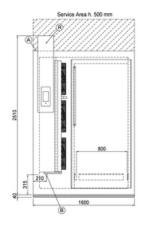
COSMO - wi-fi control

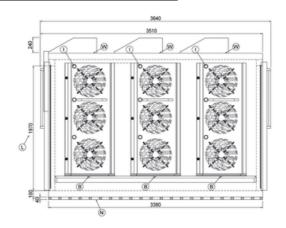
Cosmo is the wi-fi technology that allow to connect, update and monitor with a smartphone the VISION blast chiller. VISION is also a Cosmo hub and allow remote supervision of the Coldline devices connected to it. From the app you can check the operating conditions of each machine and receive alerts in the event of abnormal operation.

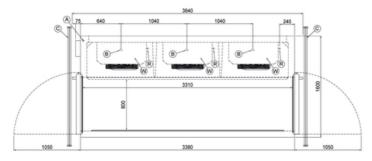
*The installation requires a kit for the replacement of the racks

Trolley EN60x40 20 trays 460x620x1750 mm Trolley GN2/1 20 trays 660x720x1750 mm

Technical draw







- A: Power supply cable outlet
- I: Internal led lighting
- R: Gas output pipes

- B: Condensation water drain
- L: Door clear opening dimension
- W: Water mains connection for humidifier 3/4" female. Unloading not required
- Floor grid for condensate drainage (recommended)
- **N:** PVC ventilation profiles

In order to constantly offer the best possible products we reserve the right to make changes on technical specifications without incurring any obligation for equipment previously or subsequently sold.