## mychet.

### Mychef Cook Pro 10GN 1/1



### **TECHNICAL SPECIFICATIONS**

Capacity GN 65 mm	10 x 1/1GN
Distance between GN tracks	68 mm
Meals per day	80-160
Maximum temperature	260 °C
Dimensions (WxDxH)	760x710x1020
Weight	102 kg
Packaging dimensions (WxDxH)	900x830x1380
Gross weight	118 kg
Power	18,6 kW
Voltage	400V/3L+N/50-60
Water	R 3/4"
Drainage	DN 40
Water pressure	150 - 400 kPa

### **GENERAL SPECIFICATIONS**

LCD control panel Regulation of humidity, temperature, time and speed Convection cooking from 30°C to 260°C Steam mode cooking from 30°C to 130°C Mixed mode cooking from 30°C to 260°C High thermal inertia camera Fan stop when door is opened Two fan speeds and reverse rotation LED camera illumination Low emission double glass hinged door Door opening positioner MyCare automatic washing system Automatic Cooldown for self-cleaning **GN** Guides Integrated siphon with outgoing water cooling Door and frame rainwater collection system with drainage Automatic preheating

### OPTIONALS

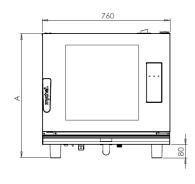
Door opening on the left hand side Voltage 230V/3L/50-60 WiFi connection MyCloud remote control Compatible with Google Home Voice control

### ACCESSORIES

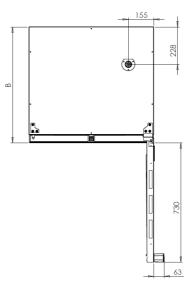
Special trays for each baking Washing shower Condensation hood CleanDuo detergent MySmoker Support table Wall bracket

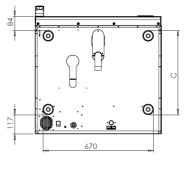
# mychet.

#### **INSTALLATION DETAILS**



A = 1020 mm





C = 510 mm



### SAFETY DISTANCES

Sides = 50 mm Rear = 100 mm

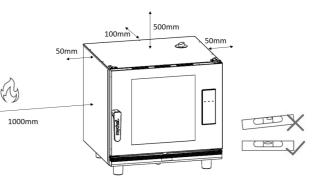
Upper = 500 mm

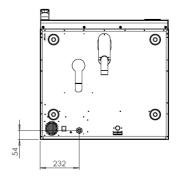
Heat sources = 1000 mm

It must be completely level

### **POWER CONNECTION**

	Power (kW)	Current (A)
400/3L+N/50-60	18,6	24,2





### WATER CONNECTION

1	A	
I	В	

Conexión ¾" agua tratada Desagüe DN 40

### **QUALITY OF WATER**

Temperature < 30°C Pressure 150 to 400 kPa dynamic flow Hardness between 3° and 6° FH PH between 6.5 and 8.5 Chlorides below 30 ppm Use of water softener and filter required

